Content

No.	Topic / sub topic	Page
1	Natural numbers	1
2	Whole Numbers	1
3	Integers	1
4	Rational Numbers	1
5	Irrational Numbers	1
6	Terminating Decimals	1
7	Recurring Decimals	1
8	Significant figures	1
9	Decimal Places	1
10	Standard Form	1
11	Conversion Factors	2
12	Time	2
13	Percentages	2
14	Simple Interest	2
15	Compound Interest	2
16	Speed, Distance and Time	3
17	Quadratic Equations	3
18	Expansion of algebraic expressions	3
19	Factorization of algebraic expressions	3
20	Ordering	3
21	Variation	4
22	PYTHAGORAS' THEOREM	4
23	Area and Perimeter	4
24	Surface Area and Volume	5
25	Angles on a straight line	6
26	Vertically opposite angles	6
27	Different types of triangles	6
28	Parallel Lines	6
29	Types of angles	6
30	Angle properties of triangle	7
31	Congruent Triangles	7
32	Similar Triangles	7
33	Areas of Similar Triangles	8
34	Polygons	8
35	Similar Solids	8
36	CIRCLE	9
37	Chord of a circle	9
38	Tangents to a Circle	10
39	Laws of Indices	10
40	Solving Inequalities	11
41	TRIGONOMETRY	11
42	Bearing	11
43	Cartesian co-ordinates	12
44	Distance – Time Graphs	12
45	Speed — Time Graphs	12
46	Velocity	13
47	Acceleration	13
48	SETS	13

49	Loci and construction	14
50	Vectors	14
51	Column Vectors	15
52	Parallel Vectors	15
53	Modulus of a Vector	15
54	MATRICES	15
55	The Inverse of a Matrix	15
56	Transformations	16 -17
57	Transformation by Matrices	18
58	STATISTICS	19
59	Probability	20
60	Symmetry	21

NUMBER

Natural Numbers: Numbers which are used for counting purpose are called natural numbers.

Ex: 1, 2, 3, 4,100,

Whole Numbers: Natural numbers including 0 are called Whole Numbers.

Ex: 0, 1, 2, 3, 4,

Integers: Positive natural numbers, negative natural numbers along with 0 are called integers.

Ex.:, -4, -3, -2, -1, 0, 1, 2, 3, 4,

Rational Numbers: Numbers which are in the form of $\frac{p}{q}$ (q \neq 0) where p and q are positive or negative whole numbers are called rational numbers. Ex: $\frac{1}{2}$, $\frac{3}{4}$, $\frac{-5}{7}$, $\frac{49}{-56}$

Irrational Numbers: Numbers like $\sqrt{2}$, π cannot be expressed as rational numbers. Such types of numbers are called as irrational numbers.

Ex: $\sqrt{5}$, $\sqrt{17}$,

Terminating Decimals

These are decimal numbers which stop after a certain number of decimal places.

For example, 7/8 = 0.875, is a terminating decimal because it stops (terminates) after 3 decimal places.

Recurring Decimals

These are decimal numbers which keep repeating a digit or group of digits; for example 137/259,=0.528 957 528 957 528 957, is a recurring decimal. The six digits 528957 repeat in this order. Recurring decimals are written with dots over the first and last digit of the repeating digits, e.g. 0.528 957

The order of operations follows the BODMAS rule:

Brackets Powers Of Divide Multiply Add Subtract

- Even numbers: numbers which are divisible by 2, eg, 2, 4, 6, 8, ...
- Odd numbers: numbers which are not divisible by 2, eg; 1, 3, 5, 7 ...

- Real numbers are made up of all possible rational and irrational numbers.
- An integer is a whole number.
- A prime number is divisible only by itself and by one (1). 1 is not a prime number. It has only two factors. 1 and the number itself.
- The exact value of rational number can be written down as the ratio of two whole numbers.
- The exact value of an **irrational** number cannot be written down.
- A square number is the result of multiplying a number by itself.
 Ex: 1², 2², 3², i.e. 1, 4, 9,
- A cube number is the result of multiplying a number by itself three times.
 Ex: 1³, 2³, 3³, i.e. 1, 8, 27,.....
- The factors of a number are the numbers which divide exactly into two.
 eg. Factors of 36
 1, 2, 3, 4, 6, 9, 12, 18
- Multiples of a number are the numbers in its times table.

eg. Multiples of 6 are 6, 12, 18, 24, 30, ...

Significant figures;

Example;

8064 = 8000 (correct to 1 significant figures) 8064 = 8100 (correct to 2 significant figures) 8064 = 8060 (correct to 3 significant figures) 0.00508 =0.005 (correct to 1 significant figures) 0.00508 = 0.0051 (correct to 2 significant figures) 2.00508 = 2.01 (correct to 3 significant figures)

Decimal Places

Example 0.0647 = 0.1 (correct to 1 decimal places) 0.0647 = 0.06 (correct to 2 decimal places) 0.0647 = 0.065 (correct to 3 decimal places) 2.0647 = 2.065 (correct to 3 decimal places)

Standard Form:

The number a x 10^{n} is in standard form when 1≤ a < 10 and n is a positive or negative integer. Eg: 2400 = 2.4 x 10^{3} 0.0035 = 3.5 x 10^{-3}

Conversion Factors:

Length: 1 km = 1000 m 1 m = 100 cm

1 cm = 10 mm

km means kilometer
m means meter
cm means centimeter
mm means millimeter

Mass:

1 kg	= 1000 gm	where kg means kilogram
1 gm	= 1000 mgm	gm means gram
1 tonn	e = 1000 kg	mgm means milligram

Volume:

1 litre = 1000 cm³ 1 m³ = 1000 litres 1 kilo litre = 1000 litre 1 dozen = 12

Time:

1 hour = 60 minutes = 3600

seconds

1 minute = 60 seconds.

1 day = 24 hours

1 year = 12 months

= 52 weeks

= 365.25 days.

Percentages:

- Percent means per hundred.
- To express one quantity as a percentage of another, first write the first quantity as a fraction of the second and then multiply by 100.
- Profit = S.P. C.P.
- Loss = C.P. S.P.
- Profit percentage = $\frac{SP CP}{CP} \times 100$
- Loss percentage = $\frac{CP-SP}{CP} \times 100$

where CP = Cost price and SP = Selling price

Simple Interest:	Compound Interest:	
To find the interest: • $i = \frac{PRT}{100}$ where	$A = p \left(1 + \frac{r}{100}\right)^n$	
P = money invested or borrowed	Where,	
R = rate of interest per annum	A stands for the amount of money accruing after <i>n</i>	
T = Period of time (in years)	year. P stands for the principal	
 To find the amount: A = P + I where A = amount 	R stands for the rate per cent per annum n stands for the number of years for which the money is invested.	

1 week = 7 days 1 leap year = 366 days 1 light year = 9.46 × 10¹² km.

Speed, Distance and Time:

Distance = speed x time



ALGEBRA

Quadratic Equations:

An equation in which the highest power of the variable is 2 is called quadratic equation. Thus $ax^2 + bx + c = 0$ where a, b, c are constants and $a \neq 0$ is a general equation. Solving quadratic equations:

We can solve quadratic equation by method of,

- a) Factorization
- b) Using the quadratic formula
- c) Completing the square

(a) Solution by factors:

Consider the equation $c \times d = 0$, where c and d are numbers. The product $c \times d$ can only be zero if either c or d (or both) is equal to zero. i.e. c = 0 or d = 0 or c = d = 0.

(b)Solution by formula:

The solutions of the quadratic equation $ax^2 + bx + c = 0$ are given by the formula:

$$x = \frac{-b \pm \sqrt{b^2 - 4aa}}{2a}$$

(c) Completing the square

- Make the coefficient of x², i.e. a = 1
- Bring the constant term, i.e. c to the right side of equation.
- Divide coefficient of x, i.e. by 2 and add the square i.e. $(\frac{b}{2})^2$ to both sides of the equation.
- Factorize and simplify answer

Expansion of algebraic expressions

•
$$a(b+c) = ab + ac$$

- $(a+b)^2 = a^2 + 2ab + b^2$
- $(a-b)^2 = a^2 2ab + b^2$
- $a^2 + b^2 = (a + b)^2 2ab$
- $a^2 b^2 = (a + b)(a b)$

Ordering:

- = is equal to
- ≠ is not equal to
- > is greater than

Factorization of algebraic expressions

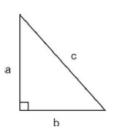
- $a^2 + 2ab + b^2 = (a+b)^2$
- $a^2 2ab + b^2 = (a b)^2$
- $a^2 b^2 = (a + b)(a b)$
- ≥ is greater than or equal to
- < is less than
- ≤ is less than or equal to

Variation:

Direct Variation:Inverse Variation:y is proportional to xy is inversely proportional to x $y \propto x$ $y \propto \frac{1}{x}$ y = kx $y = \frac{k}{x}$ MENSURATIONMENSURATION

PYTHAGORAS' THEOREM

For all the **right angled** triangles " the square on the hypotenuse is equal to the sum of the squares on the other two sides"



$$c^2 = a^2 + b^2$$

$$c = \sqrt{a^2 + b^2}$$
 $b = \sqrt{c^2 - a^2}$ $a = \sqrt{c^2 - b^2}$

Area and Perimeter:

Figure	Diagram	Area	Perimeter
Rectangle	b	Area = I × b	perimeter = $2(l + b)$
	l		
Square	$a \boxed{\begin{array}{c} a \\ a \\ a \end{array}} a$	Area = side × side = $a \times a$	perimeter = $4 \times \text{side}$ = $4 \times a$
Parallelogram		Area = $b \times h$	
	a h		perimeter = 2(<i>a</i> + <i>b</i>)
	<u>Kθ</u> b	Area = $ab \sin \theta$ where a, b are sides and θ is the included angle	
Triangle	В	Area = $\frac{1}{2} \times base \times height$	
	c h a	Area = $\frac{1}{2}ab sin C$	perimeter = a + b + c
		$=\sqrt{s(s-a)(s-b)(s-c)}$ where $s = \frac{a+b+c}{2}$	

Trapezium	a h b	Area = $\frac{1}{2}(a+b)h$	perimeter = Sum of all sides
Circle	r	Area = πr^2	circumference = $2\pi r$
Semicircle	r	Area = $\frac{1}{2}\pi r^2$	perimeter = $\frac{1}{2}\pi d + d$
Sector	r 0	Area = $\pi r^2 \times \frac{\theta}{360}$	length of an arc = $2\pi r \times \frac{\theta}{360}$

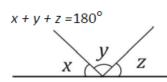
Surface Area and Volume:

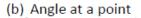
Figure	Diagram	Surface Area	Volume
Cylinder	+ c	curved surface area = 2π <i>rh</i> total surface area = 2π <i>r</i> (<i>h</i> + <i>r</i>)	Volume = $\pi r^2 h$
Cone	h	curved surface area = $\pi r l$ where $l = \sqrt{(r^2 + h^2)}$ total surface area = $\pi r (l + r)$	Volume = $\frac{1}{3}\pi r^2 h$
Sphere		Surface area = 4πr ²	Volume = $\frac{4}{3}\pi r^3$
Pyramid	A	Base area + area of the shapes in the sides	Volume = $\frac{1}{3}$ × base area × perpendicular height
Cuboid	b e	Surface area = 2(<i>lb</i> + <i>bh</i> + <i>lh</i>)	Volume = $l \times b \times h$
Cube		Surface area = $6l^2$	Volume = l^3
Hemisphere		Curved surface area = $2\pi r^2$	Volume = $\frac{2}{3}\pi r^3$

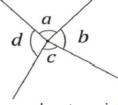
GEOMETRY

(a) Angles on a straight line

The angles on a straight line add up to 180°.



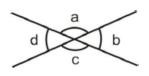




The angles at a point add up to 360° . $a + b + c + d = 360^{\circ}$


(c) Vertically opposite angles

If two straight line intersect, then a = cb = d (Vert,opp. $\angle s$)



Parallel Lines:

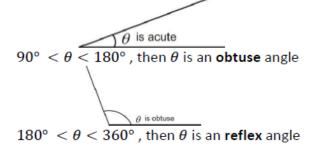
When lines never meet, no matter how far they are extended, they are said to be parallel.

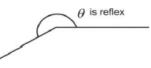


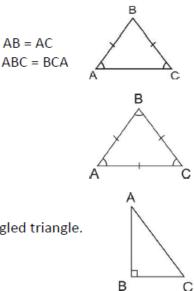
- Vertically opposite angles are equal.
 a = c; b = d; p = s and q =r
- Corresponding angles are equal. a = q; b = p; c = r and d = s
- Alternate angles are equal.
 c= q and d = p.
- Sum of the angles of a triangle is 180°.
- Sum of the angles of a quadrilateral is 360°.

Types of angles

Given an angle , if $\theta < 90^{\circ}$, then θ is an **acute** angle







Triangles

Different types of triangles:

1. An isosceles triangle has 2 sides and 2 angles the same.

2. An equilateral triangle has 3 sides and 3 angles the same.

AB = BC = CA and ABC = BCA = CAB

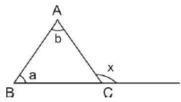
3. A triangle in which one angle is a right angle is called the right angled triangle.

Angle properties of triangle:

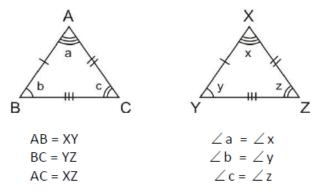
- The sum of the angles of a triangle is equal to 180°.
- In every triangle, the greatest angle is opposite to the longest side. The smallest angle is opposite to the shortest side.
- Exterior angle is equal to the sum of the opposite interior angles.

x = a + b

Congruent Triangles:

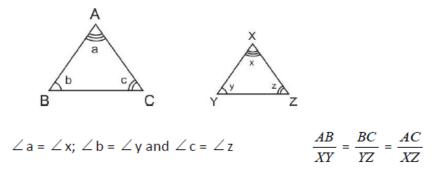


Two triangles are said to be congruent if they are equal in every aspect.



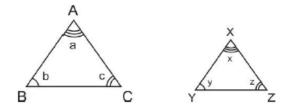
Similar Triangles:

If two triangles are similar then they have a pair of corresponding equal angles and the three ratios of corresponding sides are equal.



If you can show that one of the following conditions is true for two triangles, then the two triangles are similar.

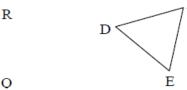
i) The angles of one triangle are equal to the corresponding angles of the other triangle.



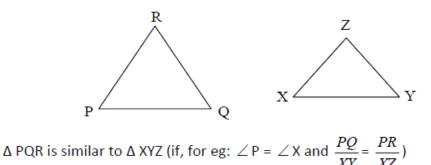
 Δ ABC is similar to Δ XYZ because $\angle a = \angle x$; $\angle b = \angle y$ and $\angle c = \angle z$

ii) The ratio of corresponding sides is equal.



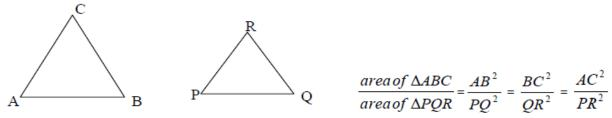


iii) The ratios of the corresponding sides are equal and the angles between them are equal.



Areas of Similar Triangles:

The ratio of the areas of similar triangles is equal to the ratio of the square on corresponding sides.



Polygons:

- i) The exterior angles of a polygon add up to 360°.
- ii) The sum of the interior angles of a polygon is $(n 2) \times 180^{\circ}$ where *n* is the number of sides of the polygon.
- iii) A regular polygon has equal sides and equal angles.
- iv) If the polygon is regular and has n sides, then each exterior angle = $\frac{360}{n}$

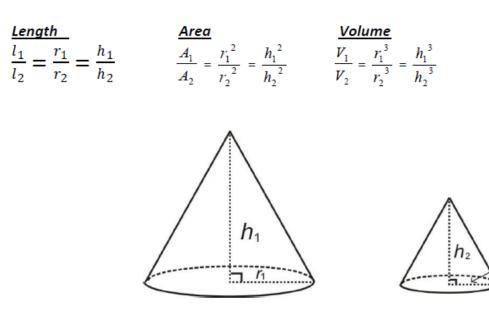
	۰.	
	۱	
v	,	

3 sides = triangle	4 sides = quadrilateral	5 sides = pentagon
6 sides = hexagon	7 sides = heptagon	8 sides = octagon
9 sides = nonagon	10 sides = decagon	

Similar Solids:

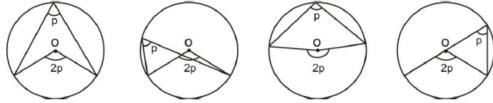
If two objects are similar and the ratio of corresponding sides is k, then

- the ratio of their areas is k^2 .
- the ratio of their volumes is k³.



CIRCLE

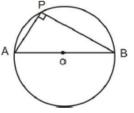
• The angle subtended by an arc at the centre is twice the angle subtended at the circumference



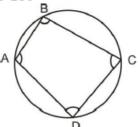
• Angles subtended by an arc in the same segment of a circle are equal.



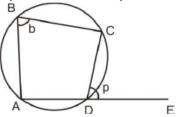
• The angle in a semi-circle is a right angle. [or if a triangle is inscribed in a semi-circle the angle opposite the diameter is a right angle]. ∠*APB* = 90°



Opposite angles of a cyclic quadrilateral add up to 180° (supplementary). The corners touch the circle. A+C = 180°, B+D 180°



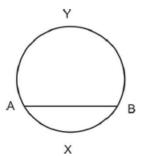
• The exterior angle of a cyclic quadrilateral is equal to the interior opposite angle. (b = p)



Chord of a circle:

A line joining two points on a circle is called a **chord**. The area of a circle cut off by a chord is called a **segment**. AXB is **the minor arc** and AYB is **the major arc**.

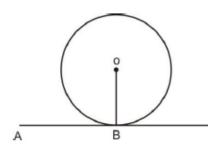
- a) The line from the centre of a circle to the mid-point of a chord bisects the chord at right angles.
- b) The line from the centre of a circle to the mid-point of a chord bisects the angle subtended by the chord at the centre of the circle.



Tangents to a Circle:

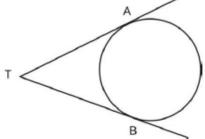
• The angle between a tangent and the radius drawn to the point of contact is 90°.

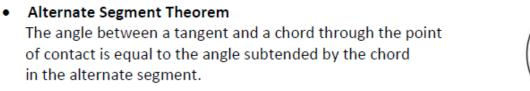
 $\angle ABO = 90^{\circ}$



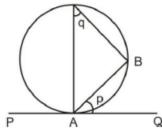
 From any point outside a circle just two tangents to the circle may be drawn and they are of equal length.

TA = TB

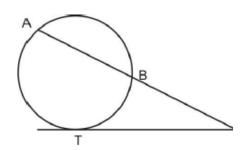




$$\angle QAB = \angle ACB (p = q)$$



С



• $TC^2 = AC \times BC$

INDICES:

- $a^m \times a^n = a^{m+n}$
- $a^{m} \div a^{n} = a^{m-n}$
- $(a^m)^n = a^{mn}$
- *a⁰* = 1

•
$$a^{-n} = \frac{1}{a^n}$$

• $(a \times b)^m = a^m \times b^m$

- $\left(\frac{a}{b}\right)^m = \frac{a^m}{b^m}$
- $(\sqrt[n]{a})^m = a^{m/n}$
- $\sqrt{a} \times \sqrt{b} = \sqrt{a \times b}$
- $\sqrt{\frac{a}{b}}$ = $\frac{\sqrt{a}}{\sqrt{b}}$

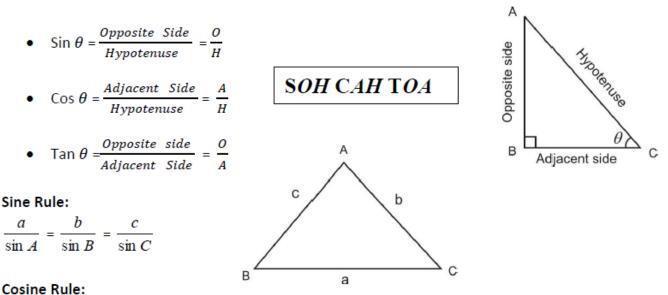
•
$$(\sqrt{a})^2 = a$$

Solving Inequalities:

When we multiply or divide by a negative number the inequality is reversed. Eg: 4 > -2 By multiplying by -2 [4(-2) < (-2)(-2)] -8 < +4

TRIGONOMETRY

Let ABC be a right angled triangle, where $\angle B = 90^{\circ}$



To find the length of a side:

- $a^2 = b^2 + c^2 2bc \cos A$
- $b^2 = a^2 + c^2 2ac \cos B$
- $c^2 = a^2 + b^2 2ab \cos C$

To find an angle when all the three sides are given:

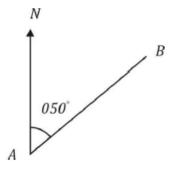
•
$$\cos A = \frac{b^2 + c^2 - a^2}{2bc}$$

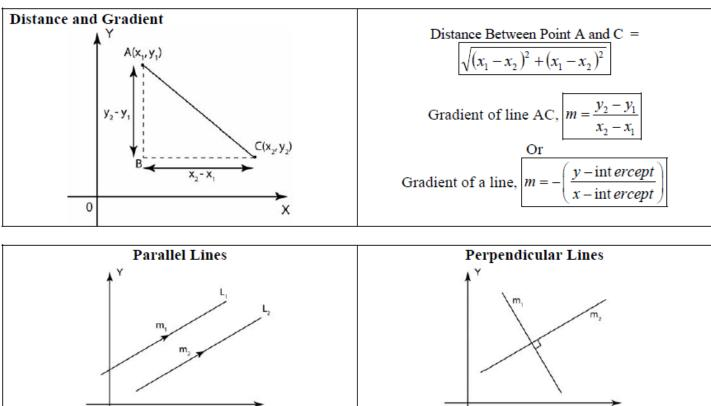
• $\cos B = \frac{a^2 + c^2 - b^2}{2ac}$
• $\cos C = \frac{a^2 + b^2 - c^2}{2ab}$


Bearing

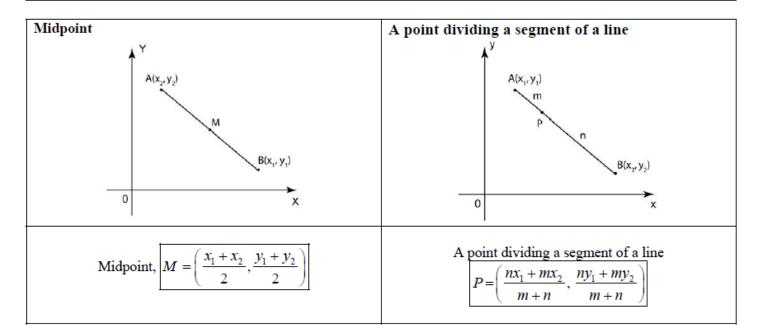
The bearing of a point B from another point A is;

- (a) an angle measured from the north at A.
- (b) In a clockwise direction.
- (c) Written as three-figure number (i.e. from 000 ° to 360°)
- Eg: The bearing of B from A is 050°.









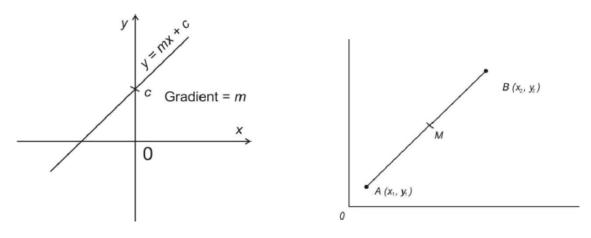
Cartesian co-ordinates

Gradient and equation of a straight line

The gradient of the straight line joining any two given points $A(x_1, y_1)$ and $B(x_2, y_2)$ is;

$$m = \frac{y_2 - y_1}{x_2 - x_1}$$

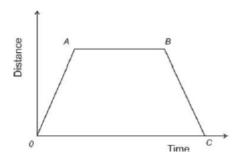
The gradient/intercept form of the equation of a straight line is y = mx + c, where m = gradient and c = intercept on y – axis.



- The midpoint of the line joining two points $A(x_1, y_1)$ and $B(x_2, y_2)$ is; $M = \left(\frac{x_1 + x_2}{2}, \frac{y_1 + y_2}{2}\right)$
- The distance between two points $A(x_1, y_1)$ and $B(x_2, y_2)$ is; $AB = \sqrt{(x_2 x_1)^2 + (y_2 y_1)^2}$
- Parallel lines have the same gradient.
- In a graph, gradient = $\frac{Vertical height}{Horizontal height}$ or $\frac{y}{x}$



From O to A : Uniform speed From B to C : uniform speed From A to B : Stationery (speed = 0) The **gradient** of the graph of a distance-time graph gives the **speed** of the moving body.

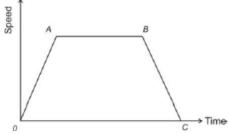


Speed - Time Graphs:

From O to A : Uniform speed From A to B : Constant speed (acceleration = 0) From B to C : Uniform deceleration / retardation

The **area** under a speed –time graph represents the **distance travelled**.

The **gradient** of the graph is the **acceleration**. If the acceleration is "negative, it is called deceleration or retardation. (The moving body is slowing down.)



Velocity:

Velocity is the rate of change of distance with respect to the time.

Acceleration:

Acceleration is the rate of change of velocity with respect to time.

SETS:

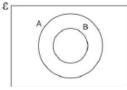
Notations

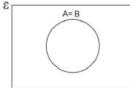
- ξ = universal set
- U (union) = all the elements
- ∩ (intersection) = common elements
- Ø or { } = empty set
- E = belongs to
- ∉ = does not belongs to
- ⊆ = Subset

- A' = compliment of A (i.e. the elements of ξ - the elements of A)
- n(A) = the number of elements in A.
- De Morgan's Laws: $(A \cup B)' = (A' \cap B')$ $(A \cap B)' = (A' \cup B')$

<u>Subset ⊆</u>

 $B \subseteq A$ means every elements of set B is also an element of set A.

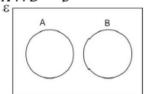




Disjoint sets

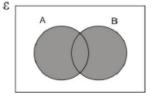
Disjoint set do not have any element in common. If A and B are disjoint sets, then $A \cap B = \emptyset$

or



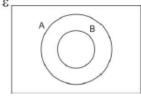
Union U

A ∪ *B* is the set of elements in either A , B or both A and B.



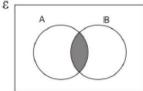
Proper subset ⊂

 $B \subset A$ means every element of B is an element of set A but $B \neq A$.



Intersection ∩

 $A \cap B$ is the set of elements which are in A and also in B



Complement

The complement of A, written as A' refers to the elements in ε but not in A.



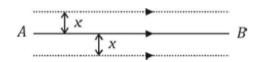
Loci and construction

The locus of a point is a set of points satisfying a given set of conditions.

(a) Locus of points at a distance x from a given point, O.

Locus: The circumference of a circle centre O, radius x.

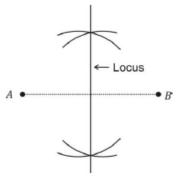
(b) Locus of a points at a distance x from a straight line AB



Locus: A pair of parallel lines to the given line AB.

(c) Locus of points equidistance between 2 points.

Locus: Perpendicular bisector of the two points.



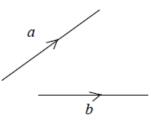
(d) Locus of points equidistant from two given lines AB and AC

Locus: Angle bisector of $\angle BAC$

Vectors:

- A vector quantity has both magnitude and direction.
- Vectors a and b represented by the line segments can be added using the parallelogram rule or the nose- to- tail method.



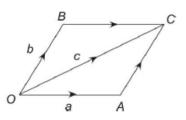


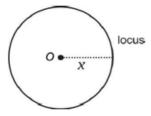
- A scalar quantity has a magnitude but no direction. Ordinary numbers are scalars.
- The negative sign reverses the direction of the vector.
- The result of a b is a + -b
 i.e. subtracting b is equivalent to adding the negative of b.

Addition and subtraction of vectors

 $\overrightarrow{OA} + \overrightarrow{AC} = \overrightarrow{OC}$ (Triangular law of addition)

 $\overrightarrow{OB} + \overrightarrow{OA} = \overrightarrow{OC}$ (parallelogram law of addition)





Column Vectors:

The top number is the horizontal component and the bottom number is the vertical component

 $\begin{pmatrix} x \\ y \end{pmatrix}$

Parallel Vectors:

• Vectors are parallel if they have the same direction. Both components of one vector must be in the same ratio to the corresponding components of the parallel vector.

• In general the vector
$$\binom{a}{b}$$
 is parallel to $\binom{a}{b}$

Modulus of a Vector:

The modulus of a vector a, is written as |a| and represents the length (or magnitude) of the vector.

In general, if
$$x = \binom{m}{n}$$
, $|x| = \sqrt{(m^2 + n^2)}$

MATRICES:

Addition and Subtraction:

Matrices of the same order are added (or subtracted) by adding (or subtracting) the corresponding elements in each matrix.

$$\begin{pmatrix} a & b \\ c & d \end{pmatrix} + \begin{pmatrix} p & q \\ r & s \end{pmatrix} = \begin{pmatrix} a+p & b+q \\ c+r & d+s \end{pmatrix}$$
$$\begin{pmatrix} a & b \\ c & d \end{pmatrix} - \begin{pmatrix} p & q \\ r & s \end{pmatrix} = \begin{pmatrix} a-p & b-q \\ c-r & d-s \end{pmatrix}$$

Multiplication by a Number:

Each element of a matrix is multiplied by the multiplying number.

$$k \times \begin{pmatrix} a & b \\ c & d \end{pmatrix} = \begin{pmatrix} ka & kb \\ kc & kd \end{pmatrix}$$

Multiplication by another Matrix:

Matrices may be multiplied only if they are compatible. The number of columns in the left-hand matrix must equal the number of rows in the right-hand matrix.

$$\begin{pmatrix} a & b \\ c & d \end{pmatrix} \times \begin{pmatrix} p & q \\ r & s \end{pmatrix} = \begin{pmatrix} ap+br & aq+bs \\ cp+dr & cq+ds \end{pmatrix}$$

• In matrices A² means A × A. [you must multiply the matrices together]

The Inverse of a Matrix:

I

$$f A = \begin{pmatrix} a & b \\ c & d \end{pmatrix}$$
 then $A^{-1} = \frac{1}{(ad - bc)} \begin{pmatrix} d & -b \\ -c & a \end{pmatrix}$

- AA⁻¹ = A⁻¹A = I where I is the identity matrix.
- The number (ad bc) is called the **determinant** of the matrix and is written as |A|
- If |A| = 0, then the matrix has no inverse.
- Multiplying by the inverse of a matrix gives the same result as dividing by the matrix.

e.g. if AB = C $A^{-1}AB = A^{-1}C$

- $B = A^{-1}C$
- If $C = \begin{pmatrix} x \\ y \end{pmatrix}$ and $D = \begin{pmatrix} r \\ s \end{pmatrix}$ then $C + D = \begin{pmatrix} x + r \\ y + s \end{pmatrix}$

Transformations:

a) Reflection:

When describing a reflection, the position of the *mirror line* is essential.

b) Rotation:

To describe a rotation, the <u>centre of rotation</u>, the <u>angle of rotation</u> and the <u>direction of rotation</u> are required.

A clockwise rotation is negative and an anticlockwise rotation is positive.

>> (angle) (Direction)rotation about (centre)

c) Translation:

When describing a translation it is necessary to give the *translation vector*

 $\begin{pmatrix} x \\ y \end{pmatrix}$

- + x represents movement to the right
- x represents movement to the left
- + y represents movement to the top
- - y represents movement to the bottom.

>> Translation by the column vector -----

d) Enlargement:

To describe an enlargement, state;

- i. The scale factor, K
- ii. The centre of enlargement (the invariant point)

Scale factor = $\frac{length of the image}{length of the object}$

>> Enlargement by the scale factor --- centre -----

- If K > 0, both the object and the image lie on the same side of the centre of enlargement.
- If K < 0, the object and the image lie on opposite side of the centre of enlargement.
- If the scale factor lies between 0 and 1, then the resulting image is smaller than the object.
 [although the image is smaller than the object, the transformation is still known as an

enlargement]

Area of image $= K^2$ area of object

Repeated Transformations:

XT(P) means 'perform transformation T on P and then perform X on the image.' XX(P) may be written X²(P).

Inverse Transformations:

The inverse of a transformation is the transformation which takes the image back to the object.

If translation T has a vector $\begin{pmatrix} x \\ y \end{pmatrix}$, then the translation which and the opposite effect has vector $\begin{pmatrix} -x \\ -y \end{pmatrix}$. This is written as T⁻¹.

If rotation R denotes 90° clockwise rotation about (0, 0), then R⁻¹ denotes 90° anticlockwise rotation about (0, 0).

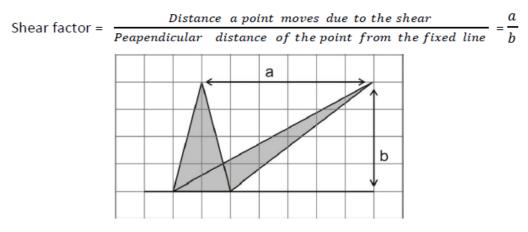
For all reflections, the inverse is the same reflection.

Base vectors

The base vectors are considered as I = $\begin{pmatrix} 1 \\ 0 \end{pmatrix}$ and J = $\begin{pmatrix} 0 \\ 1 \end{pmatrix}$

The columns of a matrix give us the images of I and J after the transformation.

Shear:



[The shear factor will be the same calculated from any point on the object with the exception of those

on the invariant line]

Area of image = Area of object

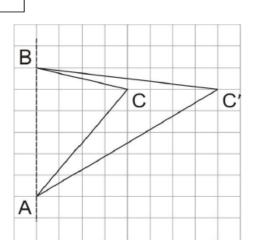
Stretch:

To describe a stretch, state;

- i. the stretch factor, p
- ii. the invariant line,
- iii. the direction of the stretch

(always perpendicular to the invariant line)

Scale factor =
$$\frac{Perpendicular}{Peapendicular} \frac{distance}{distance} \frac{of C}{from AB}$$



Transformation by Matrices

Reflection

Matrix	Transformation
$\begin{pmatrix} 1 & 0 \\ 0 & -1 \end{pmatrix}$	Reflection in the x-axis
$\begin{pmatrix} -1 & 0 \\ 0 & 1 \end{pmatrix}$	Reflection in the y-axis
$\begin{pmatrix} 0 & 1 \\ 1 & 0 \end{pmatrix}$	Reflection in the line y = x
$\begin{pmatrix} 0 & -1 \\ -1 & 0 \end{pmatrix}$	Reflection in the line y = - x

Rotation

Matrix	Angle	Direction	centre
$\begin{pmatrix} 0 & -1 \\ 1 & 0 \end{pmatrix}$	90°	anticlockwise	(0, 0)
$\begin{pmatrix} 0 & 1 \\ -1 & 0 \end{pmatrix}$	90°	clockwise	(0, 0)
$\begin{pmatrix} -1 & 0 \\ 0 & -1 \end{pmatrix}$	180°	Clockwise/ anticlockwise	(0, 0)

Enlargement

 $\begin{pmatrix} k & 0 \\ 0 & k \end{pmatrix}$ where k= scale factor and centre of enlargement = (0, 0)

Stretch

Matrix	Stretch factor	Invariant line	Direction
$\binom{k 0}{0 1}$	k	y-axis	Parallel to x - axis
$\begin{pmatrix} 1 & 0 \\ 0 & k \end{pmatrix}$	k	x - axis	Parallel to y - axis

Shear

Matrix	Shear factor	Invariant line	Direction
$\begin{pmatrix} 1 & k \\ 0 & 1 \end{pmatrix}$	k	x-axis	Parallel to x - axis
$\begin{pmatrix} 1 & 0 \\ k & 1 \end{pmatrix}$	k	y - axis	Parallel to y - axis

STATISTICS Bar Graph:

A bar chart makes numerical information easy to see by showing it in a pictorial form. The width of the bar has no significance. The length of each bar represents the quantity.

Pie Diagram:

The information is displayed using sectors of a circle.

Histograms:

A histogram displays the frequency of either continuous or grouped discrete data in the form of bars. The bars are joined together.

The bars can be of varying width.

The frequency of the data is represented by the area of the bar and not the height.

[When class intervals are different it is the <u>area</u> of the bar which represents the <u>frequency</u> not the height]. Instead of frequency being plotted on the vertical axis, frequency density is plotted.

Frequency density = $\frac{frequency}{class \ widt \ h}$

Mean:

The mean of a series of numbers is obtained by adding the numbers and dividing the result by the number of numbers.

Mean = $\frac{\sum fx}{\sum f}$ where $\sum fx$ means 'the sum of the products'

i.e. ∑ (number × frequency)

and $\sum f$ means ' the sum of the frequencies'.

Median:

The median of a series of numbers is obtained by arranging the numbers in ascending order and then choosing the number in the 'middle'. If there are two 'middle' numbers the median is the average (mean) of these two numbers.

Mode:

The mode of a series of numbers is simply the number which occurs most often.

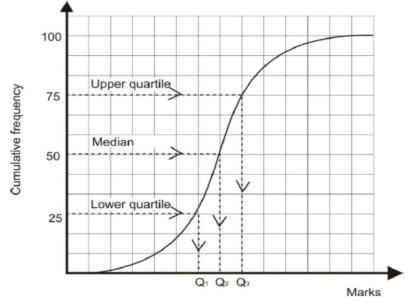
Frequency tables:

A frequency table shows a number x such as a score or a mark, against the frequency f or number of times that x occurs.

Cumulative frequency:

Cumulative frequency is the total frequency up to a given point.

Cumulative frequency Curve:



A cumulative frequency curve shows the median at the 50th percentile of the cumulative frequency. The value at the 25th percentile is known as the lower quartile and that at the 75th percentile as the upper quartile.

A measure of the spread or dispersion of the data is given by the inter-quartile range where inter-quartile range = upper quartile – lower quartile.

Probability:

- Probability is the study of chance, or the likelihood of an event happening.
- number of favourable outcomes
- Probability of an event = Total number of equally likely outcom e
- If the probability = 0 it implies the event is impossible
- If the probability = 1 it implies the event is certain to happen.
- All probabilities lie between 0 and 1.
- Probabilities are written using fractions or decimals.

Exclusive events:

Two events are exclusive if they cannot occur at the same time. The OR Rule: For exclusive events A and B p(A or B) = p(A) + p(B)

Independent events:

Two events are independent if the occurrence of one even is unaffected by the occurrence of the other. The AND Rule: $p(A \text{ and } B) = p(A) \times p(B)$ where p(A) = probability of A occurringp(B) = probability of B occurring

Tree diagrams:

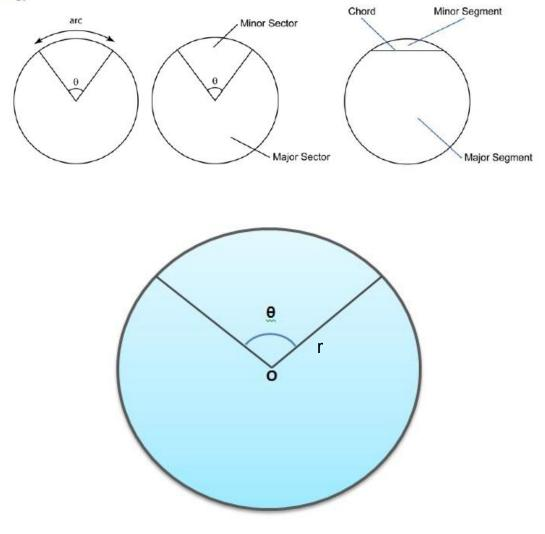
A tree diagram is a diagram used to represent probabilities when two or more events are combined.

Symmetry:

- A line of symmetry divides a two-dimensional shape into two congruent (identical) shapes.
- A plane of symmetry divides a three-dimensional shape into two congruent solid shapes.
- A two-dimensional shape has rotational symmetry if, when rotated about a central point, it fits its outline. The number of times it fits its outline during a complete revolution is called the order of rotational symmetry.

Shape	Number of Lines of Symmetry	Order of Rotational Symmetry
Square	4	4
Rectangle	2	2
Parallelogram	0	2
Rhombus	2	2
Trapezium	0	1
Kite	1	1
Equilateral Triangle	3	3
Regular Hexagon	6	6

Terminology



Arc Length	Area of sector	Perimeter of Sector
$\frac{\theta}{2\pi r}$	$\frac{\theta}{\sqrt{\pi r^2}}$	$\frac{\theta}{2\pi r+2r}$
360	360	360